

Phoenix Compact Specifications for a Phoenix 40 & 60 electric model

Design Features

- 40 or 60 litres
- MP25 Controller
- Robust space saving design
- Single phase 'plug & play'
- Capacity of up to 12 x 1 litre bottles
- Phoenix fits on a standard bench
- Integral drip tray
- Grade 316 stainless steel chamber
- Anti door bolt over tight mechanism
- Complete versatility for almost any application

Optional Accessories

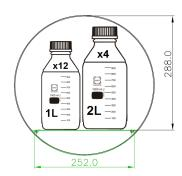
- †Loading Baskets
- †Waste Discard System
- †Fan Assisted High Speed Cooling
- †Condense Collector, which eliminates a drain requirement.
- †Air removal HEPA filter
- † Data Printers & Chart Recorders
- †Vacuum & Drying options
- †Anti Lime scale system

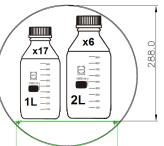
Capacities and dimensions

Model	Phoenix 40	Phoenix 60		
Autoclave Weight	108kg	115kg		
Export Case Size	720w x 860h x 860d	720w x 860h x 1030d		
Overall Dimensions	550w x 790h x 710d	550w x 790h x 860d		
Chamber Dimensions	350 Ø x 460d	350 Ø x 600d		
Water Consumption (typical per cycle)	75ml	75ml		
1L Media Bottles	12	17		
2L Media Bottles	4	6		
Basket Dimensions	H227xW245xL430	H227xW245xL578		
Waste Discard Dimensions	H227xW245xL430	H227xW245xL578		
Trolley	H700xW570xL800	H700xW570xL800		

Phoenix 40

Phoenix 60



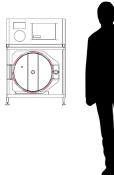




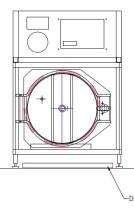


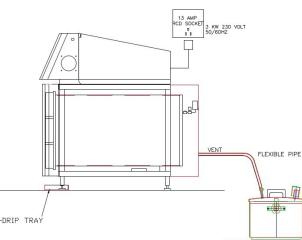


Human Scale



Typical Installation







CONDENSE	COLLECTOR

Safe Design Operating Limits				
Model	Phoenix 40	Phoenix 60		
Max working temperature	138°C	138°C		
Min working temperature	7°C	7°C		
Max ambient temperature	28°C	28°C		
Min ambient temperature	11°C	11°C		
Max hydraulic pressure	4.14 Bar	4.14 Bar		
Max working pressure	2.62 Bar	2.62 Bar		
Max working vacuum	Minus 1 Bar	Minus 1 Bar		

Site Requirements

Electrical site requirement: 1RCD 13amp Socket Outlet				
Model	Phoenix 40	Phoenix 60		
Voltage	230V	230v		
Phase Requirement	1ph/N 50/60 Hz	1ph/N 50/60 Hz		
Power Consumption	3kw	3kw		
Fuse Rating	13 amp	13 amp		

Option Requirements

- The auto fill option requires the purchase of the mounting trolley
- Drying option will require vacuum and auto water dump with a plumbed in drain service and the purchase of the mounting trolley.
- Drain requirement of 150°C, 35Ømm copper pipe at floor level.

General Requirements

- †Sodium Chloride must not exceed a level greater than 500 ppm.
- †Use regular mains water only. DO NOT USE distilled or RO water.

Complying Standards

- PED Cat 2 Module B+D Notified Body: British Engineering No. 0040
- Harmonised Standards applied: EMC BS EN 61326
- Community directives applied : Pressure Equipment Directive PED 2014/68/EU (formerly PED 97/23/EC)
- Designed in accordance with PD5500 (formerly BS5500) & BS2646
- Chamber and Door constructed of stainless steel BS-EN 10028-7:316
- ISO 9001: 2008
- CE Marked

Information is subject to change to suit different options added. This information is correct as of 6th September 2017, E & OE

The Rodwell Autoclave Company, Bentalls, Pipps Hill Industrial Estate, Basildon, Essex SS14 3SD, United Kingdom Tel: +44 (0)1268 286646 Fax: +44 (0)1268 287799 E-mail: autoclavesales@rodwellgroup.co.uk Online: www.rodwell-autoclave.com